

ENTRANCES

Table of Contents



PAGE

SECTION A8

SPECIFICATIONS	
TECHNICAL DATA	03-A8
TYPICAL DETAILS	04-A8 thru 08-A8





Project: Retail Storefront, Los Angeles, CA

Due to the diversity in state/provincial, local, and federal laws and codes that govern the design and application of architectural products, it is the responsibility of the individual architect, owner, and installer to ensure that products selected for use on projects comply with all applicable building codes and laws. U.S. Aluminum exercises no control over the use or application of its products, glazing materials, and operating hardware, and assumes no responsibility thereof.

The rapidly changing technology within the architectural aluminum products industry demands that U.S. Aluminum reserve the right to revise, discontinue or change any product line, specification or electronic media without prior written notice.

NOTE: Dimensions in parentheses () are millimeters unless otherwise noted.

Other metric units show	vn in this publication are:
m - meter	Kg - kilogram
Pa - pascal	KPa - kilopascal

MPa - megapascal

Online usalum.com By Phone (800) 262-5151 Online crlaurence.com By Phone (800) 421-6144

Specifications

∢

ENTRANCES

Sliding Doors • Series 2000

08 32 13 SLIDING GLASS DOORS

SERIES	STILES	TOP RAIL	BOTTOM RAIL	INTERIOR APPLICATIONS ONLY	GLAZING INFILL
2000	2-1/16" (52.4)	2-1/8" (54)	3-3/16" (81)	Shopping Malls and Auto Dealerships	1/4" (6) or 1" (25)

I. GENERAL DESCRIPTION

Work Included: The glazing contractor shall furnish all necessary materials, labor, and equipment for the complete installation of aluminum sliding doors as detailed on the drawings and specified herein.

Work Not Included: Structural support of the framing system, wood framing, structural steel, masonry and final cleaning.

QUALITY ASSURANCE

For purposes of designating type and quality for work in this section, drawings and specifications are based on U.S. Aluminum Series 2000 Sliding Doors. When substitute products are to be considered, supporting technical literature, samples and drawings must be submitted 10 days prior to bid date in order to make a valid comparison of the products involved.

PERFORMANCE REQUIREMENTS

Series 2000 Sliding Doors are designed for interior application only.

II. PRODUCT MATERIALS

Door and frame members shall be extruded architectural aluminum 6063-T5 alloy and temper. Major portion of all door sections, except glazing beads, shall be nominal .125" (3.2). Wall thickness of frame members shall be nominal .093" (2.4). Screws, nuts, washers, bolts, rivets, and other fastening devices shall be aluminum, stainless steel or other non-corrosive materials. Sliding door floor track shall have stainless steel cover cap. Perimeter fasteners shall be aluminum or steel providing that the steel is properly isolated from the aluminum.

DOOR CONSTRUCTION

Fixed and sliding panels shall be 1-3/4" (44.5) deep. Stiles and rails shall be tubular sections, accurately joined at corners with heavy concealed reinforcement brackets secured with bolts and screws. Doors shall have snap-in stops with E.P.D.M. glazing gaskets on both sides of glass. No exposed screws shall be permitted. A hard-backed poly-pile weather-strip shall be installed in interlockers and meeting stiles of bi-parting doors. Sliding panels shall be equipped with two tandem ball bearing rollers, each capable of supporting 250 pounds (113.4 Kg) of moving weight.

HARDWARE

Hardware for Series 2000 Sliding Doors shall be the manufacturer's standard: Maximum Security hookbolt lock with two three-pin cylinders, flush finger pulls, and adjustable tandem steel rollers. If custom hardware is to be furnished by others, templates and physical hardware must be submitted prior to any fabrication.

FINISH

All exposed framing surfaces shall be free of scratches and other serious blemishes. Aluminum extrusions shall be given a caustic etch followed by an anodic oxide treatment to obtain... (Specify one of the following).

_____#11 Clear anodic coating _____#22 Dark Bronze anodic coating _____#33 Black anodic coating A Fluoropolymer paint coating conforming with the requirements of AAMA 2605. Color shall be (*Specify a U.S. Aluminum standard color*).

III. EXECUTION INSTALLATION

All items under this heading shall be set in their correct locations as shown in the details and shall be level, square, plumb, and at proper elevation and in alignment with other work in accordance with the manufacturer's installation instructions and approved shop drawings. Upon completion of the installation of the entrances, it shall be the contractor's responsibility to make all necessary final adjustments to attain normal operation of each door and its mechanical hardware.

PROTECTION AND CLEANING

After installation the General Contractor shall adequately protect exposed portions of the aluminum entrance work from damage by grinding and polishing compounds, plaster, lime, acid, cement or other contaminants. The General Contractor shall be responsible for final cleaning. 4



Technical Data





The Series 2000 Sliding Door is a multi-track entrance designed for interior applications only. This multi-track slider is engineered with stacking head channels and bottom tracks allowing multi-slider combinations. Rugged overall construction coupled with heavy wall stiles and interlocks create a truly monumental sliding unit. Doors are equipped with flush finger pulls, hooklocks, and lock cylinders. Adjustable tandem rollers and floor track with stainless steel caps ensure smooth operation and durability.

Various combinations of sliding and pocket door panels can accommodate many design plans. Floor tracks can be installed, recessed or surface applied. Each sliding door has two tandem steel rollers to provide smooth operation and years of service.

NOTE: An intermediate horizontal muntin should be installed in panels with perimeters exceeding 288" (7.3 m).

SERIES	STILES	TOP RAIL	BOTTOM RAIL	INTERIOR APPLICATIONS ONLY
2000 Sliding Door	2-1/16" (52.4)	2-1/8" (54)	3-3/16" (81)	Shopping Malls, Office Partitions, Auto Dealerships





See our SL12 Catalog for our complete selection of sliding and stacking heavy glass door systems for commercial and residential use. All are designed to be attractive, easy to operate, and most of all safe, even in high traffic circumstances. For more information go to crlaurence.com.

TYPE XO (As Viewed from Exterior)

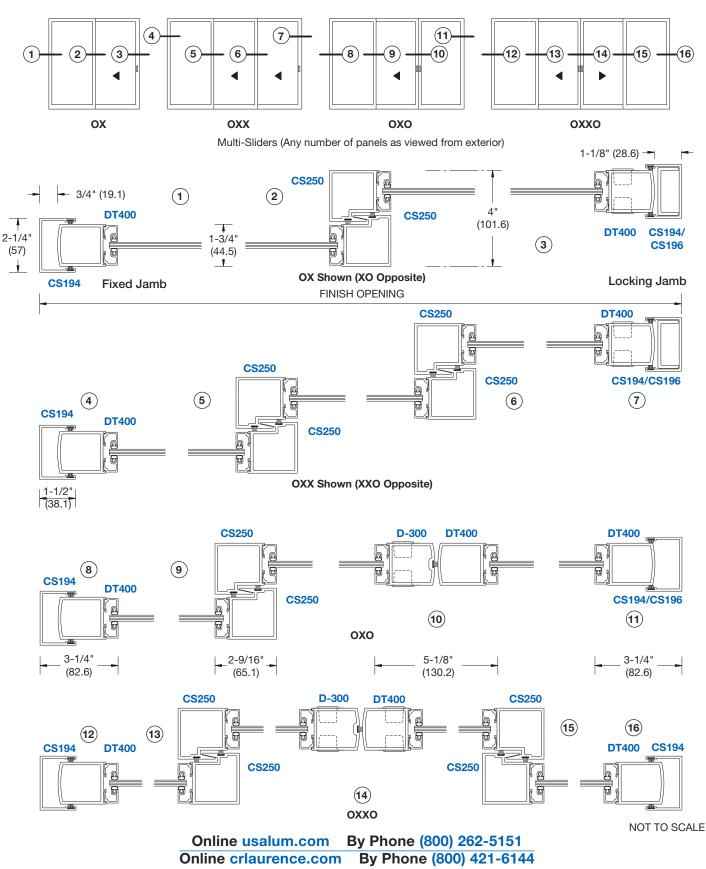
Online usalum.com By Phone (800) 262-5151 Online crlaurence.com By Phone (800) 421-6144

∢



US ALUMINUM Typical Details



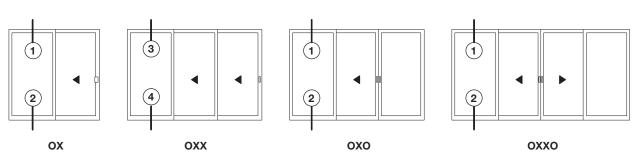


4

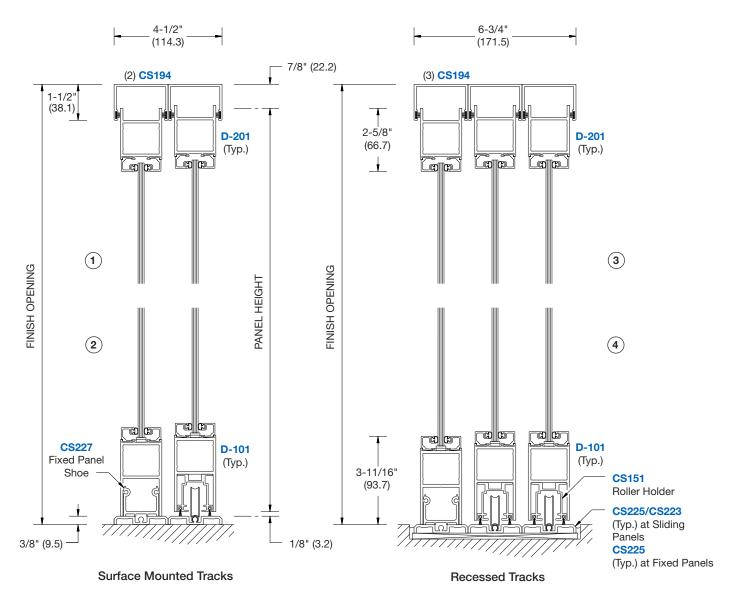




Typical Details



Multi-Sliders (Any number of panels as viewed from exterior)



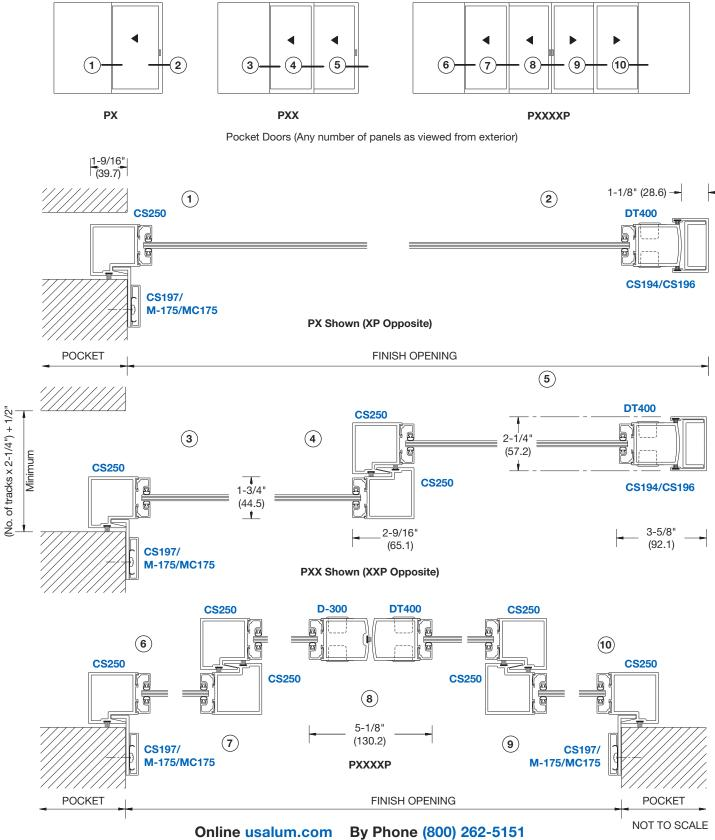
NOT TO SCALE

Online usalum.com	By Phone (800) 262-5151
Online crlaurence.com	By Phone (800) 421-6144

∢

ENTRANCES

Sliding Doors • Series 2000



<u>S ALUM</u>INUM

Typical Details

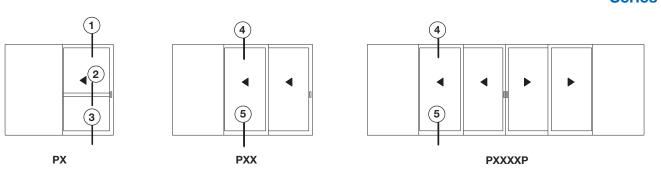
Online crlaurence.com By Phone (800) 202-5151 Online crlaurence.com By Phone (800) 421-6144

A8

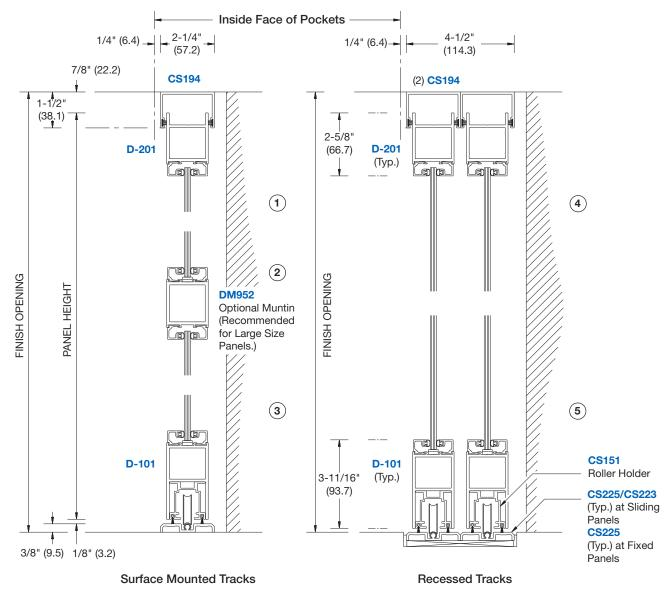
ENTRANCES



Typical Details



Pocket Doors (Any number of panels as viewed from exterior)



NOT TO SCALE

Online usalum.com	By Phone (800) 262-5151
Online crlaurence.com	By Phone (800) 421-6144



Hardware

08-A8

∢

ENTRANCES

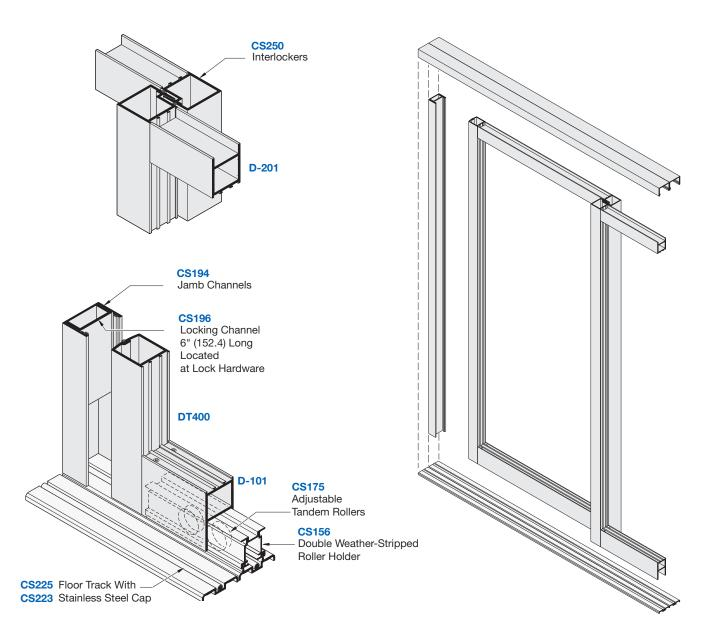
Sliding Doors • Series 2000

DOOR PACKAGES INCLUDE:

Fabricated Items:Door panels are shop assembled with the following items installed:
Maximum Security Hookbolt Lock, Two Cylinders, Flush Finger Pulls, Tandem Rollers,
and Roller Holders. The locking channel with lock cut-out is furnished loose.

Non-Fabricated Items: Headers, Jambs, Tracks, Interlocker Angle, and Trim for Pocket Doors. Sizes need to be field adjusted to exact opening dimensions.

NOTE: Installation screws and preparation is excluded.



Online usalum.com By Phone (800) 262-5151 Online crlaurence.com By Phone (800) 421-6144